Welcome to our phonics and early reading session



One of the greatest gifts adults can give is to read to children

Carl Sagan



99

How many times have you read today?











Let's talk about phonics.








Little Wandle Letters and Sounds Revised

Our school has chosen
Little Wandle Letters and
Sounds Revised as our
systematic, synthetic phonics
(SSP) programme to teach
early reading and spelling.









Phonics is:

making connections between the sounds of our spoken words and the letters that are used to write them down.





Terminology you may hear your child say ...

Phoneme

Grapheme

Digraph

Trigraph

Split vowel digraph

Blend

Segment



In Year I, we will be building on our phonics knowledge from Reception.


Autumn 1	Review tricky words Phases 2–4
Review Phase 3 and 4 Phase 5 /ai/ ay play	Phases 2—4: the put* pull* full* push* to into I no go of he she we me be was you they all are my by sure pure said have like so do some come love were
/ow/ ou cloud /oi/ oy toy /ea/ ea each	there little one when out what says here today
"The tricky words 'put', 'pull', 'full' and 'push' may n reated as such.	ot be tricky in some regional pronunciations; in which case, they should not
Autumn 2 Phase 5 graphemes	New tricky words
/ur/ ir bird	their people oh your
/igh/ ie pie	Mr Mrs Ms ask*
lool lyool ue blue rescue	could would should our
/yoo/ u unicorn	house mouse water want
loal o go	
/igh/ i tiger	
/ai/ a paper	
leel e he	
/ai/ a-e shake	
/igh/ i-e time	
/oa/ o-e home	
lool lyool u-e rude cute	
leel e-e these	
lool lyool ew chew new	
/ee/ ie shield	
/or/ aw claw	
The tricky word 'ask' may not be tricky in some re	gional pronunciations; in which case, it should not be treated as such.
Spring 1 Phase 5 graphemes	New tricky words
leel y funny	any many again
lel ea head	who whole where two
/w/ wh wheel	school call different
/oa/ oe ou toe shoulder	thought through friend work
/igh/ y fly	J - J - J - J - J - J - J - J - J - J -

How to say the Phase 5 sounds

At Phase 5, children learn alternative graphemes for sounds introduced in Phases 2 and 3.

Sounds introduced in Phase 2

Grapheme and mnemonic	Pronunciation phrase	Phase 5 Graphemes
S	Show your teeth and let the s hiss out ssssss ssssss	c se ce st sc
	Open your lips a bit; put your tongue behind your teeth and make the nnnn sound nnnn	kn gn
	Put your lips together and make the mmmmm sound mmmmm	mb



each /ee/ head /e/ break /ai/

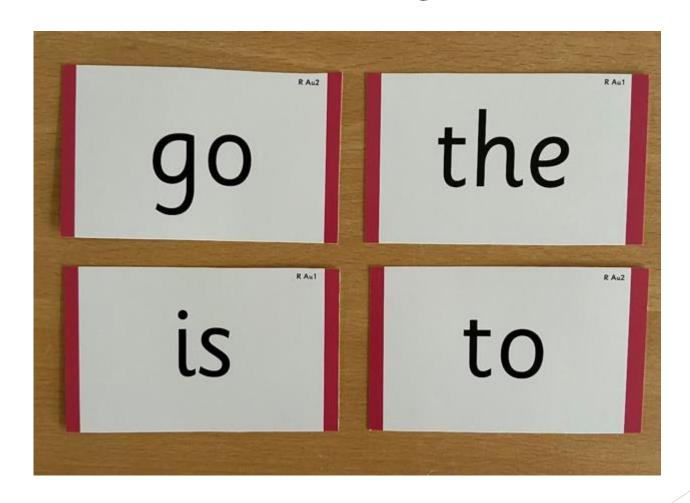


All the different ways to write sh:

shell chef special caption mansion passion



Teaching tricky words





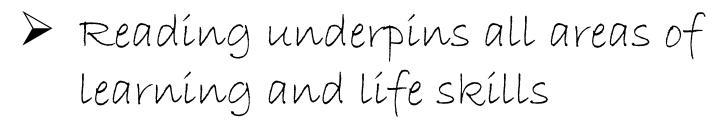
Reading

The MORE that you READ, the More things you will know.
The MORe that you Learn, the More places you'll



Practicing Normalana

- > We want children to love reading
- > Reading should be enjoyable
- Learning to read should be a positive experience
- We want children to read for pleasure and become lifelong readers






How do we teach Reading in Year 1?

Reading practise sessions are:

- · time tabled 3 times a week
- taught by a learning support assistant and teacher who have been trained
- · taught in small groups








We use assessment to match your child the right level of book.

Autumn 1

ai	igh	oa	ur	00
er	00	or	ear	ow
ee	ck	ar	air	oi
ay	ou	ea	oy	







Reading a book at the right level.

This means that your child should:

- ✓ Know all the sounds and tricky words in their phonics book well
- ✓ Read many of the words by silent blending their reading will be automatic
- ✓ Only need to stop and sound out about 5% of the words by the time they bring the book home but they should be able to do this on their own


Reading at home





Listening to your child read their phonics book

- Your child should be able to read their book without your help
- If they can't read a word, read it to them
- Talk about the book and celebrate their success





Books for home:

- A reading book will be sent home on a Wednesday or Thursday. Your child should be able to read this fluently.
- Delease make sure these reading books are returned on Monday morning.

Read to your child - library book


- Make the story sound as exciting as you can by changing your voice.
- Introduce new and exciting language.
- · Find different words to use.
- · Describe things you see.
- Encourage your child to use new vocabulary.
- · Make up sentences together.





Share and enjoy our bingo books

- Share the book with your child
- * Talk about what has happened in the book
- Colour in the box to show you have read it
- * Your teacher will ask you some questions about the book
- Read a line and collect a prize from our library





Please record <u>all</u> reading in your child's reading record.

We count how many times your child has read each week.

The class with the pupils who have read the most will receive the reading

cup.

Support your child with their phonics



Phase 2 sounds taught in Reception Autumn 1



Phase 2 sounds taught in Reception Autumn 2



Phase 3 sounds taught in Reception Spring 1



Phase 5 sounds taught in Y1



We will be selling Little Wandle Letters and Sounds Revised - Little Wandle at Home Phonic Flashcards for £5.00.







Thank you for your time this evening.

Any questions?

